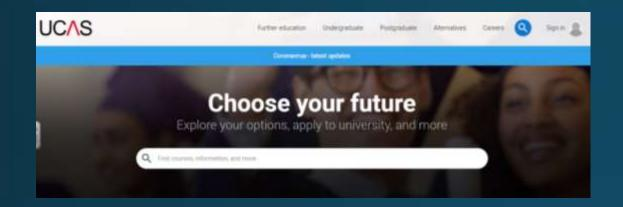
Right First Time

UCAS 2022 Application

Register with UCAS 2022



- To begin the application process for university, you will need to register an account and link this to our college.
- The registration process is free and can be started today if you wish. ALL Y13 students will be asked to register for 2022

Register with UCAS 2022

UCAS: - This is the centralised organisation that handles all applications for entry into higher education.

They act as a clearing house, processing all submissions from students and staff, forwarding applications to institutions and then dealing with the offers, acceptances and clearing processes that follow.

You must go through UCAS to make any higher education application.

How to REGISTER with UCAS

• 1. Go to UCas.com

• 2. Click on icon



• 3. Select Undergraduate

Select Sign in > Students

2022 Entry

Applying for university and college degree courses, performance-based courses at conservatoires, and postgraduate teacher training in Scotland and Wales

Sign in

Create account

• !! 4. IMPORTANT - Select 2022 entry !!
• 5. Select Create Account

Proceed to **REGISTER**

- Enter your email address
- IMPORTANT : Use a personal email address that you are most likely to use on a regular basis. Please use a sensible account name. Remember that the universities will see and use this information. Do not use your school account.
- Enter First name (only) and Surname
- Ensure that you correctly capitalise your name : e.g Luke Skywalker
- Complete the password. It is sensible to RECORD/SAVE your password at this point. College have no record and cannot change this for you.
- Tick the box 'Terms & Conditions'

Verify your Account

- Go to your email address and find your code
- Check your Junk if it is not in your Inbox
- Copy this across and verify your account

Details

- Select year of study 2022
- Select level of study Undergraduate
- Where do you live Correct **postcode** for your home address
- Select your preferences Including preferred contact details. Ensure you enter your mobile number.
- Select at least one subject that you wish to study at university. If unsure, enter your current subject/s.
- Enter `Toot Hill' to the search Select school
- Select 'Create Account'

UCAS Hub

Select 'Start New Application'

• Undergraduate

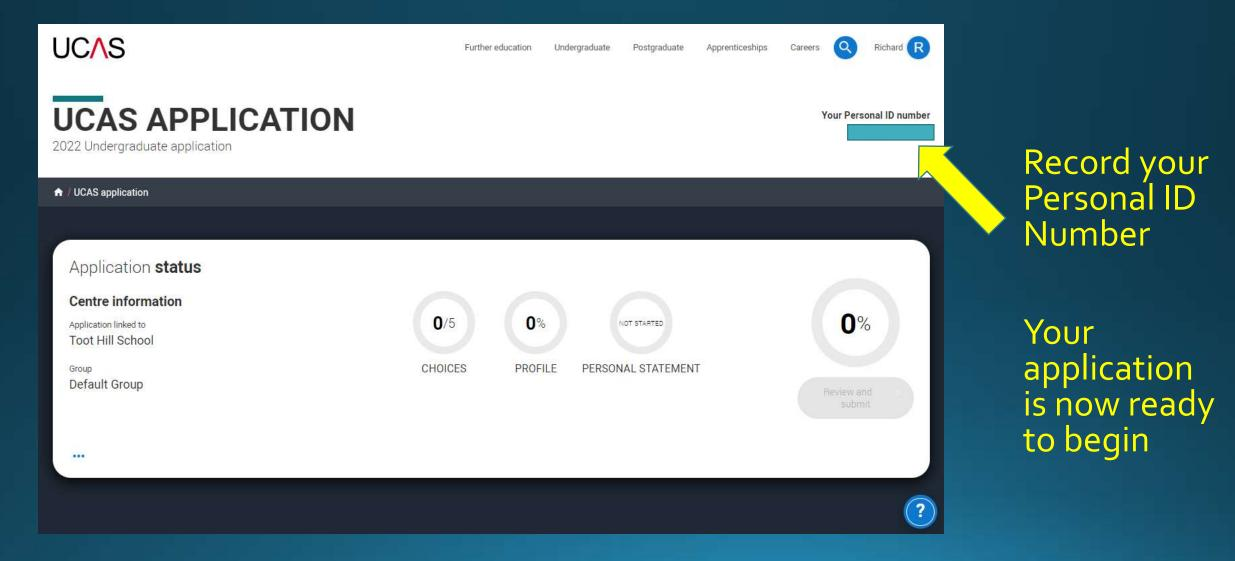


• Apply from school, college & centre = YES

• Enter the Buzzword = Avocet2022

Select Tutor Group – SF ??

Application Details



Application Details

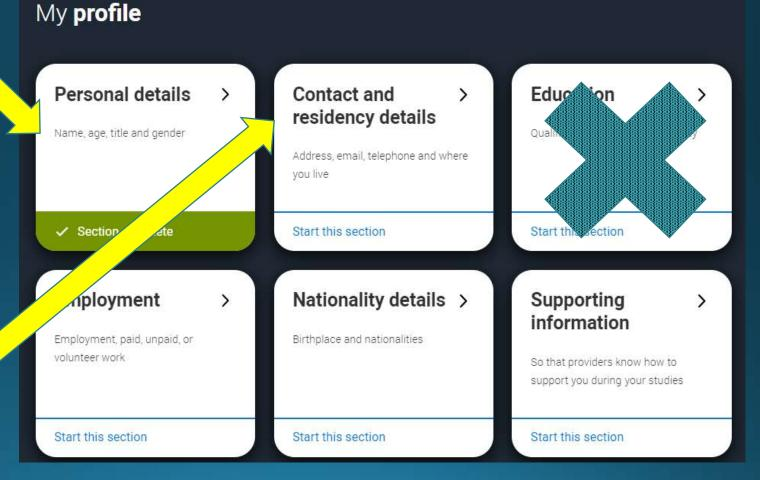
 Education - Do NOT attempt to complete this section – Further guidance will be given

Select Personal Details

- Complete (including < preferred name)
- Check as completed
- Save section

Select Contact and Residency Details

- Nominated access is optional. Do NOT select your mentor.
- Check as completed
- Save section



Personal & Contact Details

Congratulations

 You should now have successfully registered and completed the first section of your UCAS application

 Further instruction and guidance will be given to complete the remaining sections